Kingsway Group AU

product datasheet KG105 Butt Hinges

The anti-ligature stainless steel butt hinges have a specially machined knuckle end that is chamfered to 45° to resist ligature attachment. Available in square edge (KG104) and radius edge (KG105) to suit varying installation preferences. Supplied with security pin torx fixings for maximum security.



Terms and conditions:

To see our full terms and conditions, please visit: kingswaygroupglobal.com/en-au/terms

Your Partner in Patient Safety

Installation Description

- Mark out area on the door and install the hinges taking care to set the hinge in by the correct amount
- Offer up to the frame and mark the hinge positions
- Cut-out for the hinges and fix in place using the security fixings provided

Operation and Maintenance

Operation

KG105 Hinges have heavy duty ball bearings that allow the door to swing freely and easily, with specially shaped knuckle ends to resist ligature attachment.

Maintenance

Where necessary, light oil should be used to assist the hinge action. Care should be taken to ensure the fixings remain tight and that they have not been tampered with.

Cleaning

Cleaning of the hinges should be with a damp cloth. Cleaning agents should be avoided.

Guarantee

5 Year Guarantee*

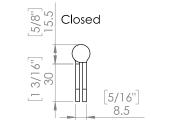
*For faulty manufacture and not for damage

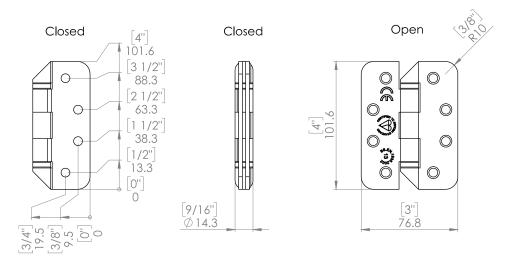
Specification

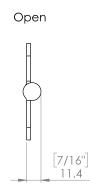
KG105 Radius Edge Butt Hinges



product diagram KG105 Butt Hinges







Terms and conditions:

To see our full terms and conditions, please visit: kingswaygroupglobal.com/en-au/terms