

#### PRODUCT DATASHEET

## KG105 Butt Hinges

The anti-ligature stainless steel butt hinges have a specially machined knuckle end that is chamfered to 45° to resist ligature attachment. Available in square edge (KG104) and radius edge (KG105) to suit varying installation preferences. Supplied with security pin torx fixings for maximum security.



#### Terms and conditions:

To see our full terms and conditions, please visit: kingswaygroupglobal.com/terms

# Your Partner in Patient Safety

## Installation Description

- Mark out area on the door and install the hinges taking care to set the hinge in by the correct amount
- Offer up to the frame and mark the hinge positions
- Cut-out for the hinges and fix in place using the security fixings provided

### Operation and Maintenance

#### Operation

KG105 Hinges have heavy duty ball bearings that allow the door to swing freely and easily, with specially shaped knuckle ends to resist ligature attachment.

#### **Maintenance**

Where necessary, light oil should be used to assist the hinge action. Care should be taken to ensure the fixings remain tight and that they have not been tampered with.

#### Cleaning

Cleaning of the hinges should be with a damp cloth. Cleaning agents should be avoided.

#### Guarantee

#### 5 Year Guarantee\*

\*For faulty manufacture and not for damage

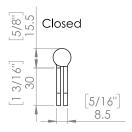
#### **Specification**

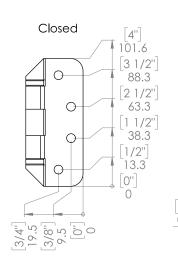
KG105 Radius Edge Butt Hinges



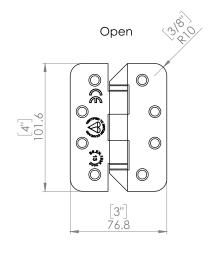
#### PRODUCT DIAGRAM

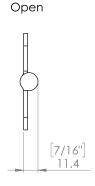
# KG105 Butt Hinges











#### Terms and conditions:

To see our full terms and conditions, please visit: kingswaygroupglobal.com/terms